



CHARACTERISTICS

- Drill point: drill material directly no need for pre-drilled hole.
- Self-tapping thread.
- Wide variety of head types, diameters and lengths for different applications: flexibility in installation.
- Available in zinc plated, black zinc-plated and white zinc-plated.
- Versions in standard commercial lacquered plate colours (RAL colour scheme).
- Coloured caps available for hexagonal heads.

APPLICATIONS

- For joining metal to wood, joining metallic elements, or plastic, wood or other materials on metallic materials.
- Versions with galvanized steel-EPDM or stainless steel-EPDM washer for sealed joints in façades and roofing, in different diameters.

BASE MATERIALS









APPLICATION EXAMPLES









Ref. FT BROESP-en Rev: 2 25/07/24 1 of 11



1.1	RANGE							
ITEM	DENOMINACIO N	РНОТО	REGULATION	HEAD	SOCKET	ØEPDM WASHER (1)	MATERIAL/ COATING (2) (3)	MATERIAL TO BE FIXED
1	TAEZ			Flat head	Ph		Steel / Zinc-plated	Steel
2	TAEN			Flat head	Ph		Steel / Black Zinc-plated	Steel
3	BCPZ			Extra-flat bevelled	Ph		Steel / Zinc-plated	Steel
4	BCPN			Extra-flat bevelled	Ph		Steel / Black Zinc-plated	Steel
5	ВСРВ			Extra-flat bevelled	Ph		Steel / Zinc-plated + paint	Steel
6	BCPZ_BL			Extra-flat bevelled	Ph		Steel / Zinc-plated + paint	Steel
7	ВСРА2			Extra-flat bevelled	Ph		Stainless Steel	Aluminium
8	RSZ			Flat bevelled	Ph		Steel / Zinc-plated	Steel
9	RSA2			Flat bevelled	Ph		Stainless Steel	Aluminium

⁽¹⁾ EPMD washer characteristics according to ARVUL Data Sheet

(2) Coatings: Zinc-plated \geq 3 μ m according to ISO 4042 A1J Black zinc-plated \geq 3 μ m according to ISO 4042 A1N

(3) Available in various coatings and colors upon request.

Ref. **FT BROESP-en** Rev: 2 **25/07/24 2 of 11**

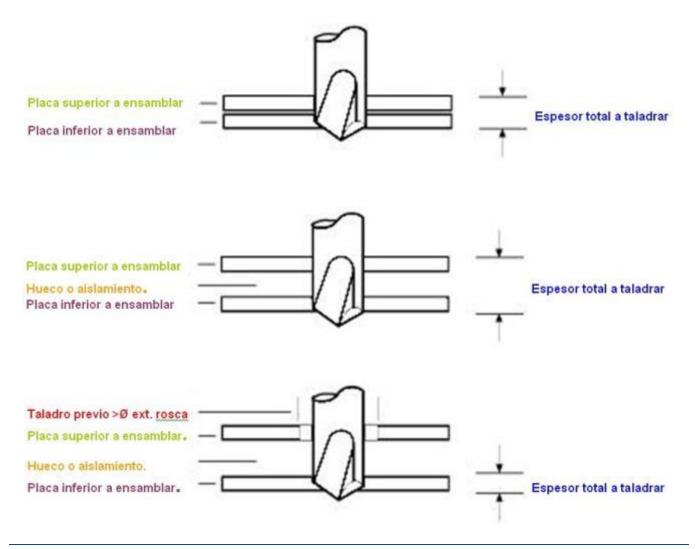


MATERIALES

Characteristic	ABE, ARE, AUTO, ABR, ABRBL, NBR, ABRC, ABA, FS, ABP, NBP, ABPC, TAEZ, TAEN, BCPZ, BCPN, BCPB, RS	ABRA2, ABRCA2, ABPCA2, BCPA2	BIE, BAUTO (silver ruspert coating)
Material	Special steel for SAE J403 1022 thermal treatment	A2 Stainless Steel	A2 Stainless Steel head and shaft. Special steel point for SAE J403 1022 thermal treatment
Surface hardness	> 500 HV		Head and shaft Point > 500 HV
Core hardness	240 - 450 HV		Head and shaft Point 240 - 450 HV
Depth hardness	ST 2.5 – 3.5: 0.05 – 0.18 mm. ST 3.9 – 5.5: 0.10 – 0.23 mm. ST 6.3: 0.15 – 0.28 mm.		Head and shaft Point: ST 4.8 – 5.5: 0.10 – 0.23 mm. ST 6.3: 0.15 – 0.28 mm.

POINT SELECTION

The choice of screw point must be such that the total thickness of materials to be joined (including any intermediate spaces) is lower than the edge of the drill point; otherwise screw breakage may occur during installation.



Ref. FT BROESP-en Rev: 2 25/07/24 3 of 11



INSTALLATION PARAMETERS

	Parameter		ST 3.5	ST 3.9	ST 4.2	ST 4.8	ST 5.5 M 5.5	ST 6.3
rill	Steel	[rpm]		1800 -	2500		1000	- 1800
Dri	Stainless Steel	[rpm]		1000 -	1500		600 -	1000

With high drilling times or excessive drilling speed there is a risk of burning the drill bit and therefore not drilling the material.

SCREW	ØTHREAD	THICKNESS TO BE FIXED IN STEEL [mm]						
	6.3			2,5			6,0	
	5.5		1,75			5,25		
RS	4.8		1,75		4,4			
	4.2		1,75	3,0				
	3.9	0,7		2,4				
	3.5	0,7	2,25					
TAE	4.2		1,75	3,0				
			•					
ВСР	4.2	0,7	2,0					

0,00 0,25 0,50 0,75 1,00 1,25 1,50 1,75 2,00 2,25 2,50 2,75 3,00 3,25 3,50 3,75 4,00 4,25 4,50 4,75 5,00 5,25 5,50 5,75 6,00 6,5 7,0 7,5 8,0 8,5 9,0 9,5 10,0 10,5 11,0 11,5 12,0

	M	T MUMIXA	HICKNESS	TO BE FIXE	D	
Length	ST 3,5	ST 3,9	ST 4,2	ST 4,8	ST 5,5	ST 6,3
9,5	2,85					
11	4,2					
13	6,2	5,8	4,3	3,7		
16	9,2	8,8	7,3	5,5		
19	12,1	11,7	10,3	8,7	8,7	7
22	15,1	14,7	13,3	11,7	11,7	10
25	18,1	17,7	16,3	14,7	14,7	13
32	25,1	24,5	23	21,5	21,5	20
38		30,5	29	27,5	27,5	26
45			36	34,5	34,5	33
50			41	39,5	39,5	38
60				49,5	49,5	48
63				52,5	52,5	51
73				62,5	62,5	61
75				64,5	64,5	63
80				69,5		68
90				79,5		78
100				89,5		88
110						98
120						108
130						118
140						128

Ref. **FT BROESP-en** Rev: 2 **25/07/24 4** of **11**



SCREW RESISTANCE CHARACTERISTICS*

SIZE	TENSION [kN]	SHEAR [kN]
ST 2.9	2.62	1.31
ST 3.5	3.81	1.91
ST 3.9	4.64	2.32
ST 4.2	5.26	2.63
ST 4.8	7.11	3.56
ST 5.5	9.63	4.82
ST 6.3	13.36	6.68

1 KN ≈ 100 Kg

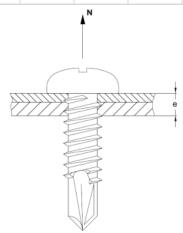
For tension loads, the inherent resistance of plates to be fixed must be taken into account, which is usually less than the resistance of the screw itself, as the screw will probably tear the plates.

RECOMMENDED TENSION LOAD IN STEEL PLATE

CIZE	RECOMMENDED LOAD					
SIZE	e[mm]	N[kN]	e[mm]	N[kN]	e[mm]	N[kN]
ST 3.5	0.8	0.55	1.5	0.89	2.0	1.13
ST 3.9	0.8	0.54	1.5	0.97	2.0	1.50
ST 4.2	2.0	1.63	2.5	1.51	3.0	2.62
ST 4.8	2.0	1.87	3.0	2.77	4.0	3.71
ST 5.5	2.0	1.77	3.5	2.86	5.0	3.43
ST 6.3	2.5	1.44	4.0	3.19	5.0	4.83

RECOMMENDED TENSION LOAD IN ALUMINIUM PLATE

CIZE	RECOMMENDED LOAD					
SIZE	e[mm]	N[kN]	e[mm]	N[kN]	e[mm]	N[kN]
ST 4.8	2.0	0.95	3.0	1.52	4.0	2.10
ST 5.5	2.0	0.66	3.0	2.48	4.0	3.44
ST 6.3	2.0	0.78	3.0	2.47	4.0	4.51



Ref. **FT BROESP-en** Rev: 2 **25/07/24 5** of **11**



2. INSTALLATION DATA Self-drilling screw - low dome head - Ph socket 2.1 TAEZ, TAEN with embossed washer **Properties** Zinc-plated coating Black zinc-plated Steel **Base material Properties** Metal plate assembly Plate profile Low dome head Screw point Installation data CODE **ST 4.2** d_k: head diameter ≤ 11.17 [mm] Head thickness ≤ [mm] 2.55 Ph bit nº 2 [mm] k: point length 4.4 - 5.2[mm] D: exterior thread diameter 4.22 d: interior thread diameter [mm] 3.10 p: thread [mm] 1.4 I: lengths [mm] 13 - 32 Installation bit code (Ph bit) [mm] PUPHC02/PUPHL02 **Drill** capacity 1.00 - 2.50 **DRAWING** 2,25 +2,55 7,63÷7,77 1,80+2,50 1.4± 10% 2,95 +3,10 3,30 +3,50 4.04÷4.22 60± 5 1,45 +1,75 10,83+11,17

- Zinc-plated (code TAEZ) or black zinc-plated (code TAEN) finish.
- For use in fixings where an even distribution of pressure is required, without the need for assembling additional flat washers, and without the head protruding excessively:
 - For fixing soft materials on metal (methacrylate, plastic, chipboard, thin metallic plates, etc).
 - o Large or oversized holes.

Ref. **FT BROESP-en** Rev: 2 **25/07/24 6** of **11**



BCPZ, BCPN, BCPB, 2.2 **BCPZ BL, BCPA2**

Self-drilling screw - extra-flat head - Ph socket



Properties

Base material









Steel

Available in stainless

Metal plate assembly

Plate profile

Recubrimientos











Properties



Zinc-plated coating

Black zinc-plated

White zinc-plated

White head only BCPZ BL

Ph

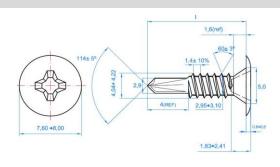
Extra-flat head

Screw point

Instal	lation	data

CODE		ST 4.2
d _k : head diameter	[mm]	8.0
k: head thickness	[mm]	0.7
Ph bit		nº 2
Point length	[mm]	4
D: exterior thread diameter	[mm]	4.22
d: interior thread diameter	[mm]	3.10
p: thread	[mm]	1.4
l: lengths	[mm]	14 - 23
Head countersink angle	ō	65
Installation bit code (Ph bit)		PUPHC02 PUPHL02
Drill capacity	[mm]	0.7 - 2.0

DRAWING



- Zinc-plated (code BCPZ), black zinc-plated (code BCPN) or completely white painted RAL 9010 (code BCPB) finishes.
- Bevelled head to prevent snagging on sliding parts.
- For joints on metal which require a low head (sliding doors and windows, inlaid locks, etc.).
- May be used as a substitute for rivets in many applications, with the advantage of being removable.
- Reduced cone under head to improve finish on flat surfaces.
- A2 Stainless steel version (code BCPA2) for use exclusively with aluminium (does not produce corrosion by galvanic coupling). Do not use screw in stainless steel to drill steel, as point will burn out due to lack of hardness.

FT BROESP-en Rev: 2 25/07/24 **7** of **11** Ref.



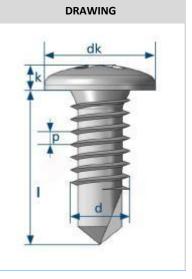
Properties Steel Steel Properties Steel Properties Finc-plated coating

	/1		
Metal plate assembly	Plate profile	Aluminium	Ph



Metal plate assembly Plate profile Aluminium Ph Extra-flat head Screw point	Metal plate assembly
---	----------------------

	Installation data			
CODE		ST 3.5	ST 4.2	ST 4.8
d _k : head diameter	[mm]	6.7	8	9.3
k: head thickness	[mm]	1.27	1.35	1.50
d: exterior thread diameter	[mm]	3.5	4.2	4.8
p: thread	[mm]	1.3	1.4	1.6
I: lengths	[mm]	9 - 16	13 - 32	13 - 38
Ph bit	[mm]	nº 2	nº 2	nº 2
Installation bit code (Ph bit)	[mm]	PUPHC02 PUPHL02	PUPHC02 PUPHL02	PUPHC02 PUPHL02
Drill capacity	[mm]	0.7 – 2.25	1.75 – 3.00	1.75 – 4.40



- Self-drilling screw with reduced head height.
- This reduced head height gives it special characteristics:
 - o Avoids interference with moving elements.
 - o Aesthetic finish as screw is rounded and is concealed once installed.
 - o May be used as a substitute for rivets.
 - O Wide range of thicknesses to be drilled from 0.70 mm to 4.40 mm.
 - o Wide range of measurements.
 - O Cone between thread and head to ensure piece sits perfectly.
 - o Complete thread.
 - Annular groove at the bottom of the head which allows the material originated in the drilling process to stay in this area, allowing the screw to sit better.

Ref. FT BROESP-en Rev: 2 25/07/24 8 of 11

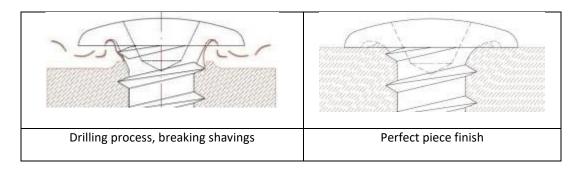


2.3 RS-A2 Self-drilling screw - rivet head Stainless Steel **Properties** Stainless Steel A2 **Base material Properties** Aluminium Extra-flat head Screw point Installation data CODE ST 4.2 ST 3.5 ST 4.8 **DRAWING** d_k: head diameter [mm] 6.7 8 9.3 k: head thickness [mm] 1.50 1.65 1.85 d: exterior thread diameter 4.2 [mm] 3.5 4.8 p: thread [mm] 1.3 1.4 1.6 I: lengths [mm] 9,5 16 - 19 16 - 25 Ph bit nº 2 nº 2 nº 2 [mm] PUPHC02 PUPHC02 PUPHC02 Installation bit code (Ph bit) [mm] PUPHL02 PUPHL02 PUPHL02 **Drill** capacity [mm] 0.7 - 2.251.75 - 3.001.75 - 4.40

- Self-drilling screw with reduced head height.
- This reduced head height gives it special characteristics:
 - o Avoids interference with moving elements.
 - o Aesthetic finish as screw is rounded and is concealed once installed.
 - May be used as a substitute for rivets.
 - Wide range of thicknesses to be drilled from 0.70 mm to 4.40 mm.
 - o Wide range of measurements.
 - o Cone between thread and head to ensure piece sits perfectly.
 - o Complete thread.
 - Annular groove at the bottom of the head which allows the material originated in the drilling process to stay in this area, allowing the screw to sit better.

Ref. **FT BROESP-en** Rev: 2 **25/07/24 9** of **11**





Different views of the screw:



Ref. **FT BROESP-en** Rev: 2 **25/07/24 10** of **11**



COLOURS

All self-drilling screws may be supplied painted in the following options (RAL colour scheme codes):

Head only or head and EPDM washer

0	White	RAL 9010
0	Pyrenean white	RAL 9002
0	Oyster white	RAL 9018
0	Bidasoa cream	RAL 1000
0	Sand	RAL 1001
0	Ivory	RAL 1015
0	Copper	RAL 1007
0	Tile red	RAL 3011
0	Coral red	RAL 3003
0	Burgundy	RAL 3005
0	Blue	RAL 5009
0	Lake blue	RAL 5019
0	Navarre green	RAL 6028
0	Light green	RAL 6021
0	Moss green	RAL 6005
0	Metallic grey	RAL 9006
0	Grey	RAL 7035
0	Black	RAL 9005
		• •





Measurements: from 3.9x13 to 6.3x140.

Consult Sales Department for minimum quantity, price and delivery time.

Farmer Screw (FS) Colours:

0	Tile red	RAL 3009
0	Dark blue	RAL 5010
0	Olive green	RAL 6005
0	Light brown	RAL 8004
0	Dark brown	RAL 8017
0	Grey	RAL 9006
0	White	RAL 9010
0	Black	RAL 9011



Fully painted

0	White	RAL 9010
0	Black	RAL 9005
0	Burgundy	RAL 3005
0	Moss green	RAL 6005
0	Blue	RAL 5009

Measurements: from 2.9x6.5 to 5.5x 32. Minimum quantity: 15 kg

Consult Sales Department for price and delivery time.

• ATAP Codes: decorative plastic caps for 8 mm (ABE 4.8, ABE 5.5 and ARE) and 10 mm (ABE 6.3) hexagonal head screws.

0	Pyrenean white	RAL 9002
0	Oyster white	RAL 9018
0	Sand	RAL 1001
0	Tile red	RAL 3011
0	Coral red	RAL 3003
0	Navarre green	RAL 6028
0	Black	RAL 9005



Ref. **FT BROESP-en** Rev: 2 **25/07/24 11** of **11**